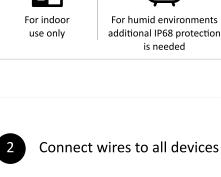


ENP-ETH Ethernet

Quick Start Guide



Connect wires to all devices and extensions

is needed

69 **e** e The extension voltage must be in range between 9-24 Volt, DC and must be supplied with certified external power supply. The power supply assembly, connection, operation, transportation, storage and disposal guide must be followed at any step.

Regularly check all

parts for damage

Alternating current voltage of 110-220 V is potentially lethal!

All works on assembly and installation should be performed only with a disconnected power supply!



Flip cover after setup to secure the QR code

θθ Download app at app.enapter.com support@enapter.com θθ










Install Enapter app app.enapter.com

Install Enapter app and setup your site

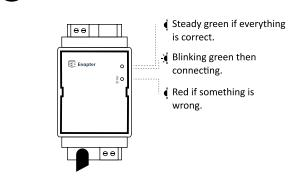
Scan QR-code on the back side of top cover with Enapter app



If you can't scan, enter Device ID and PIN manually. Find them on the side of equipment box.



Monitor device activity





More info about Enapter devices on handbook.enapter.com.

For support write to support@enapter.com